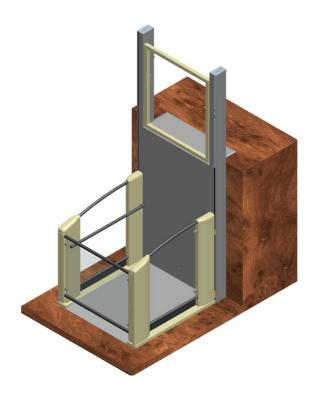
INDEPENDENCE STEPLIFT 2m SPECIFYING GUIDE



POLLOCKLIFTS 22 WOODBURN ROAD BT38 8PX Carrickfergus United Kingdom

Tel: 0044 28 9336 8167 0044 17 8581 9666 Midlands Branch Fax: 0044 28 9336 7846 info@pollocklifts.co.uk www.pollocklifts.co.uk



CONTENTS

INDEPENDENCE STEPLIFT	2m PLATFORM LIFT	3
INDEPENDENCE STEPLIFT	2m TECHNICAL SPECIFICATION	4
INDEPENDENCE STEPLIFT	2m OPTIONS	5
INDEPENDENCE STEPLIFT	2m DIMENSION DETAILS	6
PLATFORM with Integrated	Ramp Site Preparation Details	7

INDEPENDENCE STEPLIFT 2m PLATFORM LIFT

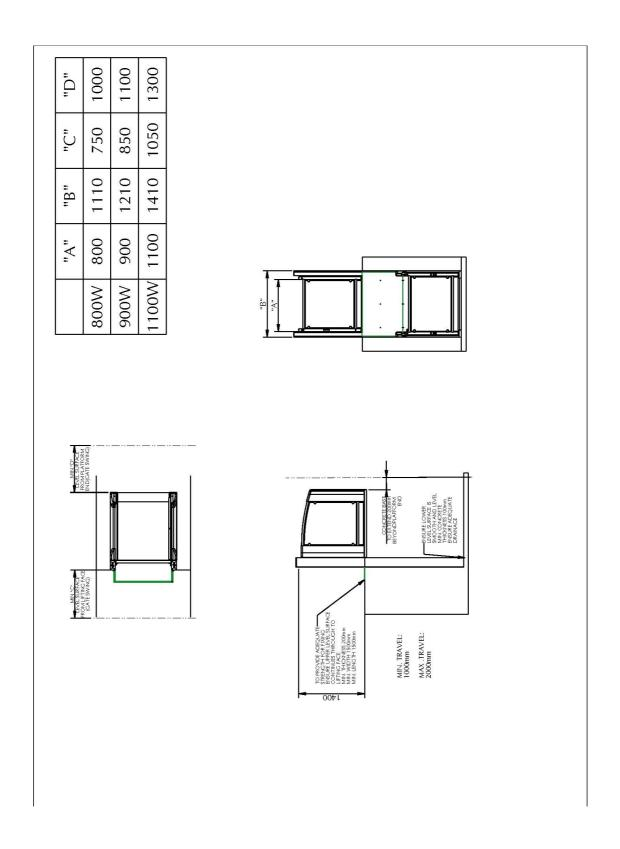
The Independence Steplift 2m is a hydraulically operated platform lift capable of raising a maximum load of 500kg up to 2m between fixed floors.

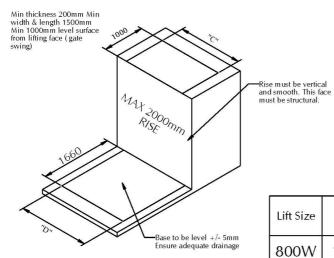
The design and manufacture of this product is in accordance with BS6440, ISO/9386-1 and BS8300. The Independence Steplift 2m is suitable for use by person(s) with impaired mobility in both public and domestic locations.

Special consideration has been given to the location and dimensions of control allowing safe and unaided use by person(s) with impaired mobility whether ambulant or in a wheelchair. A control station is provided on the platform and at the upper and lower floor levels. Various key switching options are available.

INDEPENDENCE STEPLIFT 2m						
Technical Specification						
Application range	Ambulant and Wheelchair users Internal & External Locations					
Maximum Safe Working Load	500 kg					
maximum Travel	2000mm					
Rated Speed	0.1 m/s					
Power Supply	220/240V 50/60 Hz 13A single phase (max)					
Electrical Requirements	Dedicated RCD Protected Supply					
Low voltage operating system. The lift has battery), the lift should never be left disconnected from the mains supply for long periods	24VDC					
Duty Cycle	10 cycles per hour or 40 cycles in any 24 hour period whichever is the greater					
Hydraulic Oil Grade	Tellus 32					
Lift Operating Temperature Range	-10°C to +40°C					
Safety	Safety surface protect against entrapment below the platform. Hose burst valve in base of ram.					
Lifting Mechanism	Direct Acting Hydraulic Drive System					
Design and Manufacturing Standard	CE Mark ISO/9386-1:1999(E) BS 6440 00BS83					
Power Pack IP Rating	IP43X					
Control Station IP Rating	IP53X					

Standard Lift	Std.	Std. Option	Special Order
Integrated Ramp	Х		
Anti Slip Flooring	Х		
Emergency Stop	X		
Alarm	Х		
Stainless Steel handrails and platform gate. Powder coated guides.	x		
Silicon Acrylic infill to both gates and platform side	х		
Additional Product Options			
Powered Gate (Upper Level)			Х
Powered Gate (Lower level)			Х
Remote Control		Х	
Key isolate (at one of landing master on/off)	х		





Lift Size	"A"	"B"	"C"	"D"
800W	1110	1645	1150	1150
900W	1210	1645	1250	1250
1100W	1410	1645	1450	1450

Lift must NOT be located over external services e.g. mains water stop tap. manhole etc.

